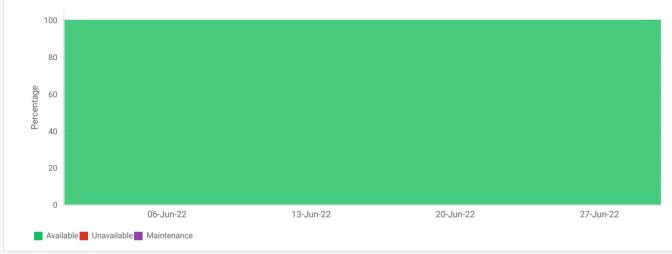
ServiceObjects


Total Monitor Count: 6

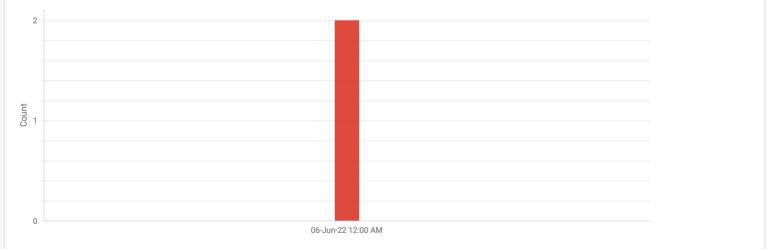
DOTS AV - All Datacenters - Availability Summary Report

99.99% Availability		2 Mins 23 Secs Total Outage Duration		2 Number of Outages	
Monitor Availability Summary			Monitor Suspended Summary		
Total Downtime	0.01% OR 2 Mins 23 Secs		Total Suspended Time		0 Mins 0 Secs
Total Uptime	99.99% OR 179 days 23 Hrs 58 Mins		Total Suspended Time Percentage		0%
MTTR	1 Mins 11 Secs		Total Scheduled Maintenance		0 Mins 0 Secs
MTBF	89 days 23 Hrs 59 Mins	89 days 23 Hrs 59 Mins		Total Scheduled Maintenance Percentage	

Availability Percentage Trend







Overall Outage Details

Monitor Name	Status	From Time	To Time	Duration
DOTS ECDC AV1	0	Jun 6, 2022 4:23:41 PM	Jun 6, 2022 4:24:53 PM	1 Mins 11 Secs
DOTS ECDC AV2	0	Jun 6, 2022 4:23:33 PM	Jun 6, 2022 4:24:45 PM	1 Mins 11 Secs

Monitor-wise Outage Details

Monitor Name	Down Duration	Maintenance Duration	Availability (%)	Downtimes	Tags
DOTS Backup AV1	0 Mins 0 Secs	0 Mins 0 Secs	100	0	
DOTS Backup AV2	0 Mins 0 Secs	0 Mins 0 Secs	100	0	
DOTS Backup AV3	0 Mins 0 Secs	0 Mins 0 Secs	100	0	
DOTS ECDC AV1	1 Mins 11 Secs	0 Mins 0 Secs	99.99	1	
DOTS ECDC AV2	1 Mins 11 Secs	0 Mins 0 Secs	99.99	1	
DOTS ECDC AV3	0 Mins 0 Secs	0 Mins 0 Secs	100	0	

Mean Time To Repair (MTTR)

The average time to repair a device or a system back to acceptable operating conditions. The term can also mean, the time spent to restore a machine to operating condition after failure. **This must be as low as possible.**

Mean Time Between Failures (MTBF)

The average time that a device or a system worked without failure. The term can also mean the length of time a user may reasonably expect a device or system to work before an incapacitating fault occurs. **This must be as high as possible.**

Availability Summary Report created for Group DOTS AV - All Datacenters on July 1, 2022 5:00 AM PST8PDT for the time period: June 1, 2022 12:00 AM PST8PDT to July 1, 2022 12:00 AM PST8PDT .